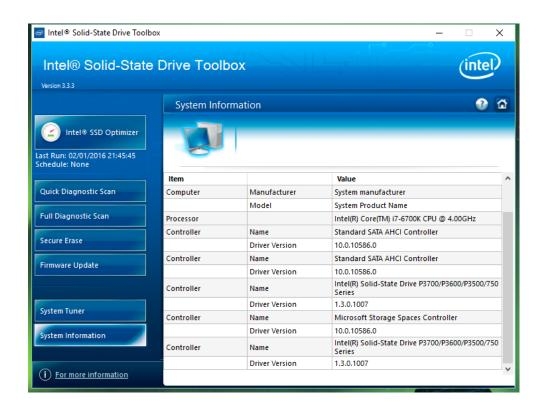
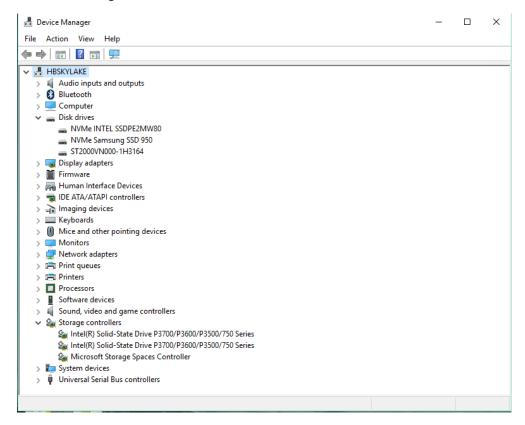
Does this data indicate that my Intel 750 series 2.5" drive is installed correctly and using the correct drivers in Windows 10 64-bit?

In the Intel Driver toolkit I see the following:

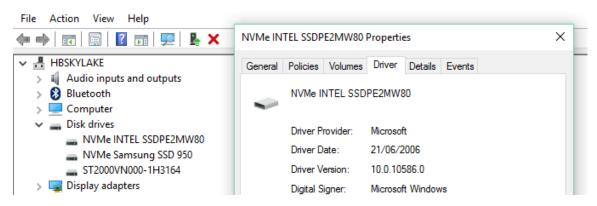




In device Manager I see:



The driver details on the Intel 750 drive indicates a generic Microsoft driver:



The driver details on the storage controller is Intel

